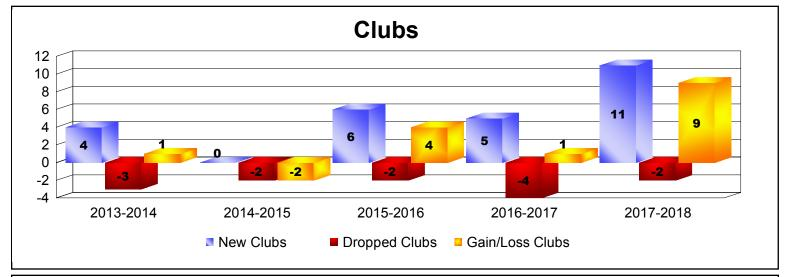
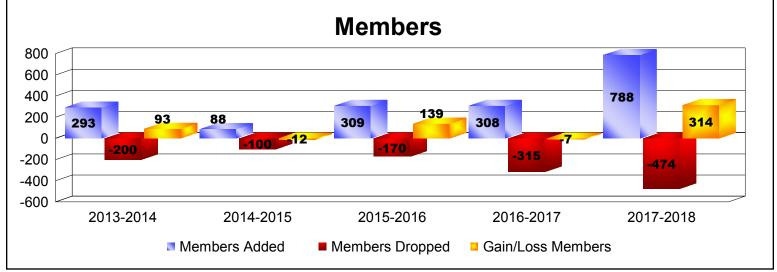
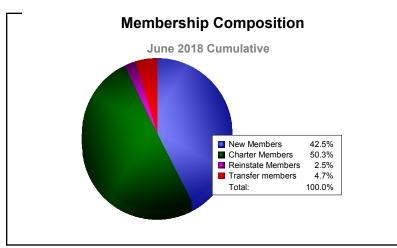
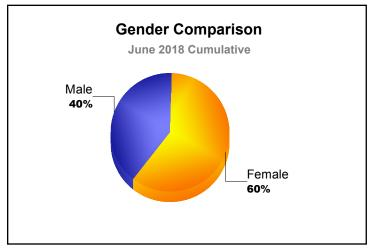
District 352 As of June 2018 Cumulative

Year	New Clubs	Dropped Clubs	Gain/ Loss Clubs	New Members	Charter Members	Reinstate Members	Transfer Members	Total Member Added	Total Members Dropped	Gain/ Loss Members
2013-2014	4	-3	1	132	145	11	5	293	-200	93
2014-2015	0	-2	-2	86	0	1	1	88	-100	-12
2015-2016	6	-2	4	143	155	3	8	309	-170	139
2016-2017	5	-4	1	160	132	13	3	308	-315	-7
2017-2018	11	-2	9	335	396	20	37	788	-474	314
Average	5	-3	3	171	166	10	11	357	-252	105









MBR0065 Page 1 of 1 8/27/2018 9:23:52AM